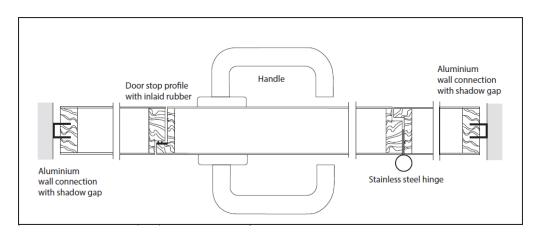
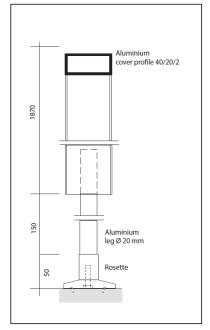
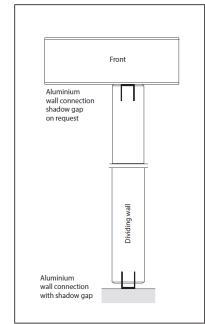
Marathon City Technical









Key Benefits

- Panel Cubicle in 40mm HPL faced chipboard Suitable for Dry Areas only
- Flush Fronted with rebated hardwood lip
- 2020mm high with 150mm clearance
- 30mm Dividing panels in MFC
- PP Laser edge banding for invisible bond
- Aluminium door furniture with stainless steel and aluminium fittings