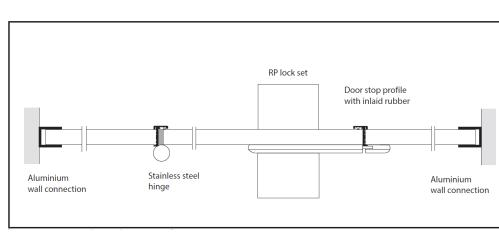
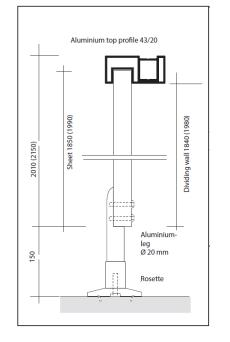
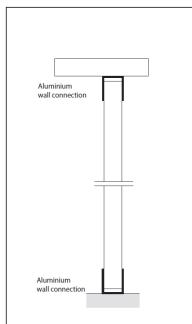


## Sprint County Technical







## **Key Benefits**

- Solid Grade Laminate Panel Cubicle
- Aluminium Profiles and Headrail
- 2010mm High with 150mm clearance
- Bull-nosed edge to laminate with radius corners
- Nylon door furniture with stainless steel and aluminium fittings

